FEATURES AND SPECIFICATIONS

molex PowerCat 6 DIN 49075 Module

Features and Benefits

The PowerCat 6 DIN module is designed for compatibility with the 50 x 50mm DIN 49075 standard. The product is a fully assembled unit featuring the shuttered DataGate Plus™ connector. The angled design reduces patch cord bend radius and features a protected labelling facility. Individual ports may be colour coded using a connector icon label, for site-specific network administration. The PowerCat 6 DIN module is available as a single or double port product and is supplied with a gridplate.

The module features the DataGate Plus Category 6 connector. This superior RJ45 IDC includes a unique integral shutter that not only protects the connector from dust and contaminants, but the ingenious spring-loaded design also ejects improperly seated patch cords. The DataGate Plus connector is dual colour coded for either 568A or 568B wiring schedules and is RJ11 compatible.

Suitable for high-speed data transmission, the DataGate Plus Category 6 connector has been designed to exceed the highest electrical performance standards in the industry and has been independently tested and verified by ETL SEMKO for Category 6 component compliance. The DataGate Plus connector is also backward compatible with C5E systems.

- DIN 49075 compatibleShuttered RJ45 DataGate Plus
- connector
- Protected labelling facility
- Angled fascia
- 1 and 2 Port versions

Compliant with

TIA/EIA 568B 2.1, FCC subpart F68.5, ISO 60603-7, ISO 11801:2002, EN50173:2002

Approvals

UL-1863 (Pending). CSA (Pending). ETL Verified for Category 6 Component Compliance.

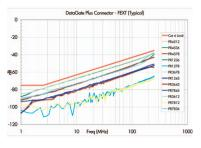
Technial Information

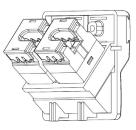
Mechanical Characteristics

Jack Connector Plastic Housing: Polycarbonate, UL94V-0 rated or equivalent Operating Life: Min. 750 insertion cycles Contact Material: Copper Alloy Contact Plating: 1.27 micrometres Au/ Ni Contact Force: 100g minimum Plug Retention Force: 6.8kg

IDC Connector

Plastic Housing: Polycarbonate, UL94V-0 rated or equivalent Operating Life: Min. 20 Reterminations Contact Material: Copper Alloy IDC Contact Plating: Tin/Lead Plate Contact Force: 100g minimum Wire Accommodation: 22-24 AWG solid **Electrical Characteristics**





 $\label{eq:stance} \begin{array}{l} \mbox{Interface Resistance:} \\ \mbox{<}20m\Omega \\ \mbox{Initial Resistance Imbalance:} \\ \mbox{<}2.5m\Omega \\ \mbox{Insulation Resistance:} \\ \mbox{>}100M\Omega \end{array}$

Minimum backbox depth requirement: 40mm Termination Tool: 110 Shipping weight: 638g (pack of 10)

Order No.	Description
WNC-00030-02	DIN Module 1 Port DataGate Plus RJ45 568A/B UTP C6 White
WNC-00030-06	DIN Module 1 Port DataGate Plus RJ45 568A/B UTP C6 Almond
WNC-00031-02	DIN Module 2 Port DataGate Plus RJ45 568A/B UTP C6 White
WNC-00031-06	DIN Module 2 Port DataGate Plus RJ45 568A/B UTP C6 Almond
CSP-00021-**	Connector icon labels



** Colour Options: 01=Almond, 02=White, 04=Black, 05=Ivory, 08=Grey, BL=Blue, GR=Green, PP=Purple, RD=Red, RG=Orange, YL=Yellow

MOLEX PREMISE NETWORKS

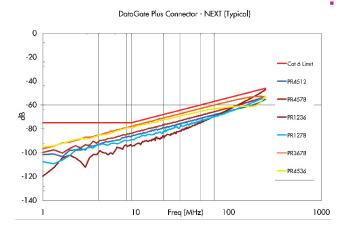
Americas Tel: 630 969 4550 www.molexpn.com **EMEA** Tel: 44 (0)2392 205800 www.molexpn.co.uk **APAC** Tel: 61 3 9971 7111 www.molexpn.com.au

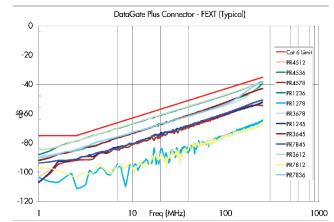
Issue 3

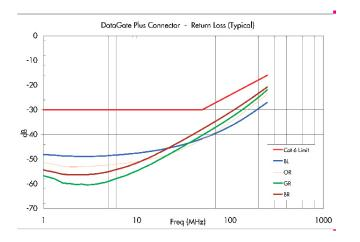
©2015, Molex Premise Networks Printed in the UK Form#WNC-00030 Page 1

Please refer to our website at http://www.molexpn.com/About-Us/Our-Warranty.html for terms and conditions of any resulting warranty. This information is correct at the time of publication, specifications are subject to change.

Molex PowerCat 6 DIN 49075 Module







DataGate Plus Worst Case (dB) Frequency										
(MHz)	NEXT		FEXT		Return Loss		Insertion Loss			
	SPEC	MOLEX	SPEC	MOLEX	SPEC	MOLEX	SPEC	MOLEX		
1	-75.0	-95.3	-75.0	-84.9	-30.0	-48.1	-0.10	-0.02		
4	-75.0	-85.3	-71.1	-75.0	-30.0	-48.8	-0.10	-0.02		
8	-75.0	-79.1	-65.0	-68.9	-30.0	-47.9	-0.10	-0.02		
10	-56.1	-77.2	-63.1	-67.1	-30.0	-46.7	-0.10	-0.02		
16	-69.9	-73.0	-59.0	-62.9	-30.0	-43.1	-0.10	-0.02		
20	-68.0	-70.8	-57.1	-60.8	-30.0	-41.3	-0.10	-0.02		
25	-66.0	-68.9	-55.1	-59.1	-30.0	-39.3	-0.10	-0.02		
31.25	-64.1	-67.2	-53.2	-57.2	-30.0	-37.4	-0.11	-0.02		
62.5	-58.1	-61.1	-47.2	-51.4	-28.0	-31.2	-0.16	-0.03		
100	-54.0	-57.3	-43.1	-47.2	-24.0	-26.9	-0.20	-0.05		
200	-48.0	-50.7	-37.1	-40.5	-18.0	-20.2	-0.28	-0.07		
250	-46.0	-48.7	-35.1	-38.0	-16.0	-18.2	-0.32	-0.09		

NOTE:

Performance values shown in dB.

For NEXT, FEXT and Return Loss: the higher the negative value the better the performance (e.g. -73.0 better than -69.9) For Insertion Loss: the lower the negative value the better the performance (e.g. -0.02 better than -0.10)

MOLEX PREMISE NETWORKS

Americas Tel: 630 969 4550 www.molexpn.com **EMEA** Tel: 44 (0)2392 205800 www.molexpn.co.uk **APAC** Tel: 61 3 9971 7111 www.molexpn.com.au

©2015, Molex Premise Networks Printed in the UK Form#WNC-00030 Page 1 Issue 3

Please refer to our website at http://www.molexpn.com/About-Us/Our-Warranty.html for terms and conditions of any resulting warranty. This information is correct at the time of publication, specifications are subject to change.